



Gas Analysis













Sample gas cooler TC-MIDI X2 with -H2/-O2 heat exchanger

When powerful cooling is required, the TC-MIDI X2 sample gas cooler with -H2/-O2 heat exchanger is the ideal solution for reliable cooling of hydrogen (H2) and oxygen (O2) in extractive gas analysis. Green hydrogen produced by electrolysis using renewable energy sources is the key to a sustainable, emission-free future in the energy industry.

The safe, reliable cooling of the sample gas is decisive for gas analytics in the electrolyser (e.g. for LEL monitoring), as a higher moisture content is to be expected with some processes. The moisture in the process gas can damage the sensitive measuring cells in the analyser, so the gas temperature is kept below gas dew point at all times, thus causing the moisture to be emitted. The condensate is discharged via an automatic condensate drain.

As well as material-refining measures to prevent hydrogeninduced component damage, the heat exchangers for the H₂ series are subjected to a leak test using helium. For the O₂ version, special cleaning processes are used to remove particles, oils and fats from parts coming into contact with media. The contamination limits are based on the internationally used and applicable guideline EIGA Doc 33/18 "Cleaning of Equipment for Oxygen Service".

Many applications require equipment which can be used in explosive areas. This is where the TC-MIDI X2 series provides solutions for Zone 2 or Class I, Division 2.

ATEX and IECEx Zone 2 approval

FM C-US approval for Class I, Division 2

For applications with high-purity hydrogen or oxygen

Cleaning standard is based on EIGA Doc 33/18 as regards the absence of particles, oils and fats for heat exchangers with the O₂ version

Materials in contact with media are suitability-tested for high H, and O, concentrations

Heat exchanger leak tests using helium are performed on the H₂ series as standard

Nominal cooling capacity 185 Btu/h (104 °F version) or 166 Btu/h (122 °F version)

Constant dew point stability ± 0.2 °F

Adjustable outlet dew point and alarm thresholds

Cooling block temperature display



Internet: www.buhlertech.com

Overview

The TC-MIDI X2 with -H2/-O2 heat exchanger series was specially developed for use with high-purity hydrogen and oxygen.

The Peltier coolers are distinguished according to cooling capacity / operating temperature. This classification is reflected in the type designation. The exact item number of the model defined by you is determined by the model code in the ordering information category.

Application	Standard applications			
Operating temperature	104 °F	122 °F		
1 heat exchanger for H ₂ /O ₂ applications	TC-MIDI 6111	TC-MIDI 6112		

We also offer different signal outputs:

- Status output,
- Analog output, 4...20 mA, incl. status output.

Description of functions

The cooler is controlled by a microprocessor. With the factory preset, the control already incorporates the various characteristics of the built-in heat exchangers.

The programmable display shows the block temperature in the selected display unit (°C / °F) (factory preset °C). Application-specific settings can easily be configured using the 5 buttons with the guidance of the menu. This applies to the target outlet dew point, which can be set from 2 to 20 °C (36 to 68 °F) (factory setting 5 °C/41 °F),

as well as the warning thresholds, which can be adjusted for low and excess temperature. These are set relative to the outlet dew point T_a setting.

For the low temperature, the range is Ta -1 to - 3 K (at a minimum 1 °C/34 °F cooling block temperature); for the excess temperature, the range is $T_a + 1$ to +7 K. The factory settings for both values are 3 K.

The flashing display and the status relays indicate that the conditions are below or above the configured warning range (e.g. after switching on).

The separated condensate can be drained via add-on automatic condensate drains.

Delta T control option

Not all applications require an outlet dew point of 41 °F. In some applications a higher dew point is sufficient. In other applications a stable outlet dew point doesn't matter, it's enough for the gas to be dry, so if the outlet dew point has an adequate difference in temperature below the ambient temperature.

Here the electronics measure the ambient temperature and regulate the outlet dew point to an adjustable value below it. This extends the potential cooling capacity to the limits of the heat exchanger. Here it's important to note the outlet dew point fluctuates along with the ambient temperature and a stable dew point cannot be a prerequisite for the measurement.

The target temperature range is defined by the ambient temperature, the adjustable temperature difference and the alarm limits. If the block temperature is not within the target range with active Delta T-control, the status message "dt" will flash in the display.

Example: At a difference of 30 K/54 °F, at a set outlet dew point of 41 °F this means the dew point remains stable up to an ambient temperature of approx. 95 °F, and the safe drop is only preferred over the ambient temperature with ambient temperature peaks over 95 °F. The cooling capacity specified in the cooling capacity graphs at 95 °F is then available at above 95 °F.

We reserve the right to amend specification.

Gas cooler technical data

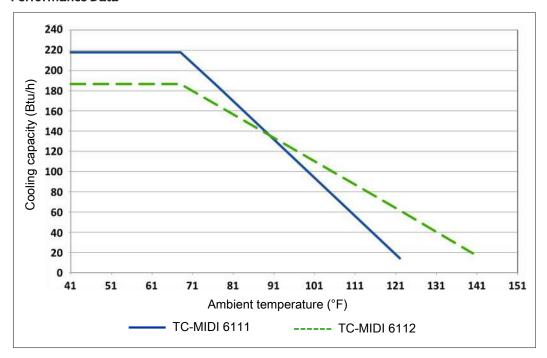
Gas Cooler Technical Data						
Ready for operation	after max. 10 minutes					
Ambient temperature	41 °F to 140 °F					
Gas outlet dew point preset: adjustable:	41°F 36°F68°F					
IP rating	IP 20					
Mechanical load	Tested based on DNV-GL CG0339 vibration class A (0.7 g) 2–13.2 Hz amplitude ± 1.0 mm 13.2–100 Hz acceleration					
Housing	Stainless steel, brushed					
Packaging dimensions	approx. 13.8 x 8.7 x 8.7 in					
Weight incl. heat exchanger	approx. 26.5 lb					
Electrical data	Unit without add-on					
	230 V AC	115 V AC				
	+5/-10%	+5/-10%				
	50/60 Hz	50/60 Hz				
	1.2 A	2.4 A				
	200 W / 280 VA					
Recommended fuse (characteristic: delayed action)	3.15 A	6.3 A				
Status output switching capacity	max. 250 V AC, 150 V DC 2 A, 50 VA, potential-free					
Electrical Connections	Plug per EN 175301-803					
Parts in contact with media						
Heat exchanger:	see table "Heat Exchanger Overview"					
Markings:	FM18ATEX0012X: II 3 G Ex ec nC IIC T4 Gc IECEx FMG 18.0005X: Ex ec nC IIC T4 Gc FM18US0021X/FM18CA0010X: CL I DIV 2 GP ABCD RU C-DE.HA65.B.00608/20					

Technical Data - Options

Analogue Output Cooler Temperature Technical Data

Signal	4-20 mA or 2-10 V
	corresponds to -4 °F to 140 °F cooler temperature
Connection	M12x1 plug, DIN EN 61076-2-101

Performance Data



Note: The limit curves for the heat exchangers exchanger apply to a dew point of 122 $^{\circ}$ F.

Heat exchanger description

The energy content of the sample gas and the required cooling capacity of the gas cooler is determined by three parameters: gas temperature ϑ_G , dew point τ_e (moisture content) and volume flow v. The outlet dew point rises with increasing energy content of the gas. The approved energy load by the gas is therefore determined by the tolerated rise in the dew point.

The following limits are specified for a normal standard operating point of τ_e = 122 °F and ϑ_G = 158 °F. The maximum volume flow v_{max} in NI/h of cooled air is indicated, so after moisture has condensed.

If the values fall below the parameters τ_e and ϑ_G , the flow v_{max} may be increased. For example, on the heat exchanger, TG the parameter triple τ_e = 104 °F, ϑ_G = 158 °F and v = 7.1 lpm can also be used in place of τ_e = 122 °F, ϑ_G = 158 °F and v = 5.8 lpm.

Please contact our experts for clarification or refer to our design program.

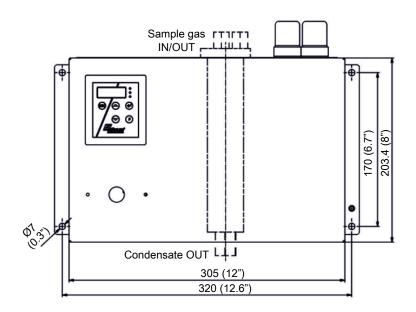
Heat exchanger overview

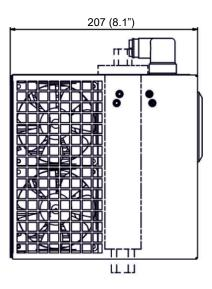
Heat exchanger	TS-H2/-O2 TS-I-H2/-O2 ²⁾	DTS-H2/-O2 DTS-I-H2/-O2 ²⁾
Materials in contact with media	Stainless steel	Stainless steel
Flow rate $v_{max}^{1)}$	8.3 lpm	2 x 4.2 lpm
Inlet dew point T _{e,max} 1)	176 °F	176 °F
Gas inlet temperature $artheta_{ extsf{G,max}}$ 1)	356 °F	356 °F
Max. cooling capacity Q _{max}	427 Btu/h	427 Btu/h
Gas pressure p _{max}	22 psi	22 psi
Pressure drop Δp (v=2.5 lpm)	0.12 psi	0.07 psi each
Dead volume V _{dead}	4.2 cu. in.	1.7/1.5 cu. in.
Gas connections (metric)	G1/4	6 mm tube
Gas connections (US)	NPT 1/4"	1/4" tube
Condensate out connection (metric)	G3/8	Tube 10 mm (6 mm)
Condensate out connection (US)	NPT 3/8"	Tube 3/8" (1/4")

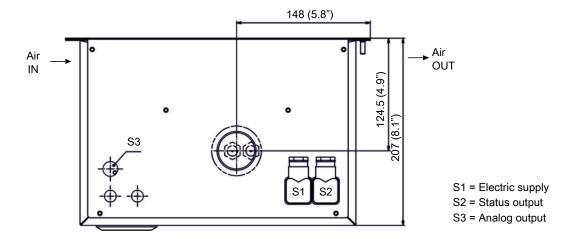
¹⁾ Max. cooling capacity of the cooler must be considered.

²⁾ Models marked I have NPT threads or US tubes.

Dimensions (inch)







Ordering instructions

Gas cooler models with one or two gas paths in the heat exchanger for H2/O2 applications

The item number is a code for the configuration of your unit. Please use the following model code:

6 3 1 1	1 X	2	Χ	Χ	X	Х	0 0	0) (o x	0	Χ	0	Χ	Product Characteristics
															Gas cooler models
	1														TC-MIDI 6111 X2: Ambient temperature 104 °F
	2														TC-MIDI 6112 X2: Ambient temperature 140 °F
															Certifications
		2													for explosive areas
															Supply voltage
			1												115 V AC, 50/60 Hz
			2												230 V AC, 50/60 Hz
															Heat exchanger
				1	1	0								-02	Stainless steel, TS-O2, metric
				1	1	5								-02	Stainless steel, TS-I-O2, US
				1	1	0								-H2	Stainless steel, TS-H2, metric
				1	1	5								-H2	Stainless steel, TS-I-H2, US
				2	6	0								-02	Stainless steel, DTS-O2, metric
				2	6	5								-02	Stainless steel, DTS-I-O2, US
				2	6	0								-H2	Stainless steel, DTS-H2, metric
				2	6	5								-H2	Stainless steel, DTS-I-H2, US
														Signal outputs	
										C	0				status output only
										1	0				Analog output, 420 mA, incl. status output
															Delta T control
												0	0		without Delta T control
												1	0		Delta T control option

Spare parts and accessories for cooler with -H2/-O2 heat exchanger

Item no.	Description
4410001 (see data sheet 450005)	Automatic condensate drain 11 LD V 38 ¹⁾
4410001-O2 (see data sheet 450005)	Automatic condensate drain 11 LD V 38 optimised for oxygen
see data sheet 400016	Stainless steel pipe fittings for high-purity oxygen applications

¹⁾ For use with high hydrogen concentrations max. 22 psi overpressure.